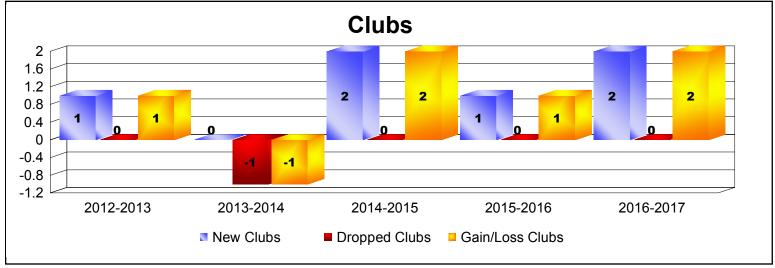
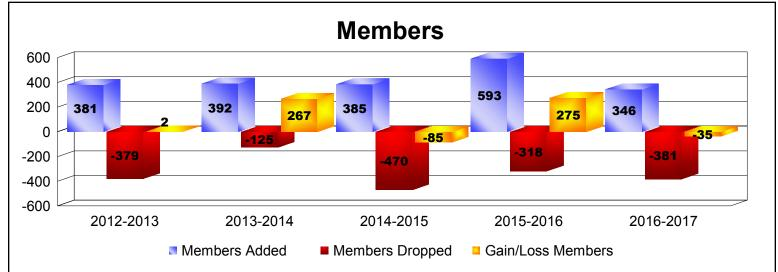
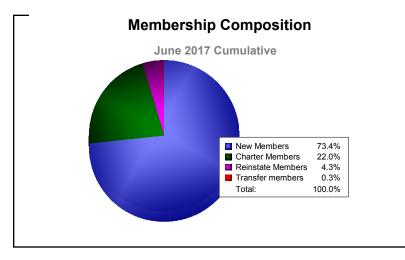
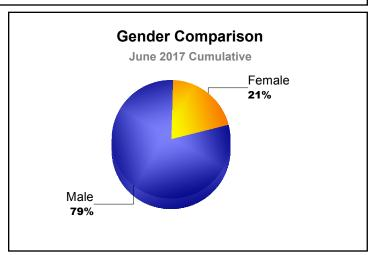
District 300B1 As of June 2017 Cumulative

Year	New Clubs	Dropped Clubs	Gain/ Loss Clubs	New Members	Charter Members	Reinstate Members	Transfer Members	Total Member Added	Total Members Dropped	Gain/ Loss Members
2012-2013	1	0	1	334	32	13	2	381	-379	2
2013-2014	0	-1	-1	367	2	19	4	392	-125	267
2014-2015	2	0	2	299	60	25	1	385	-470	-85
2015-2016	1	0	1	507	47	37	2	593	-318	275
2016-2017	2	0	2	254	76	15	1	346	-381	-35
Average	1	0	1	352	43	22	2	419	-335	85









MBR0065 Page 1 of 1 7/21/2017 12:50:02PM